

Close-coupled trio of panels 5486mm

3734 3474 PV16 - M10 PV16 - M10

F16-LL-M10

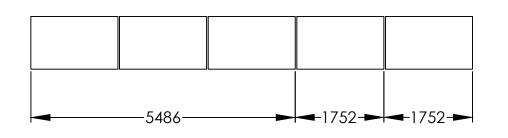
F16-LR-M10

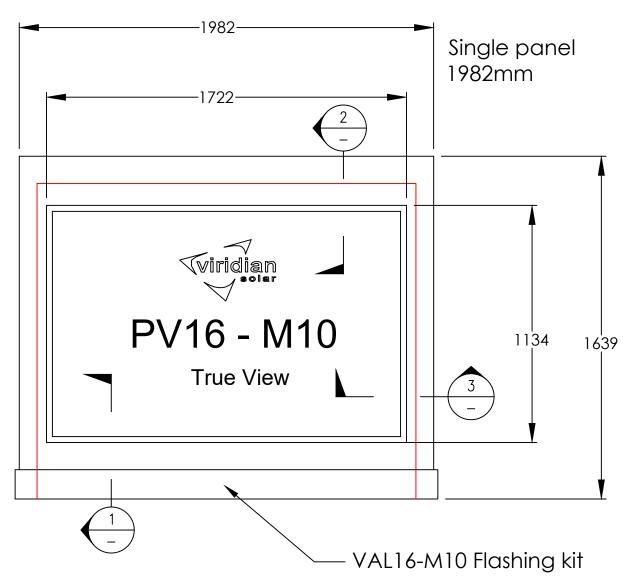
Close-coupled pair of panels 3734mm

Beyond 3 panels wide, add 1752mm for each additional panel to get the overall measurement to the outer flashing edges

Example for 5 Panel Row:

5486 + 1752 + 1752 = 8990mm including flashings





## Notes:

Disclaimer:

permission.

0 30.08.22 Original Issue

Issue:

This drawing and the information

contained within it are the property of Viridian Concepts Ltd. and may not be reproduced without their express

DG

Weight of solar panels: PV16 - M10 = 25kgWhere the panels are fitted into a pitched tiled/slate roof, they sit directly on the roof battens with a uniformly distributed load of 12.8kg per m<sup>2</sup>. Roof structure modifications are unlikely to be necessary as this is typically less than the weight of the replaced roof covering.

Details of flashing fixing - see sheets 3 to 6

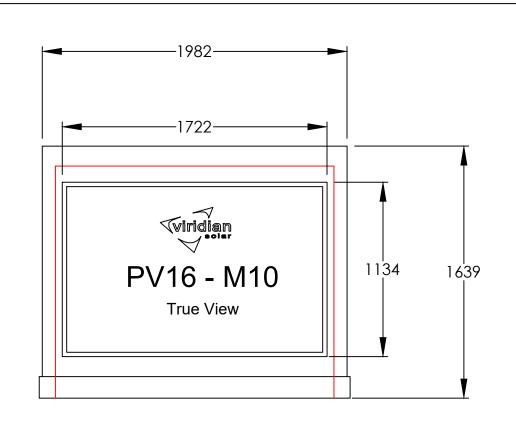
Red line shows the approximate extent of the tiles/slates - Exact dimension will vary according to roof detail. Please see the Viridian Fusion installation manual.

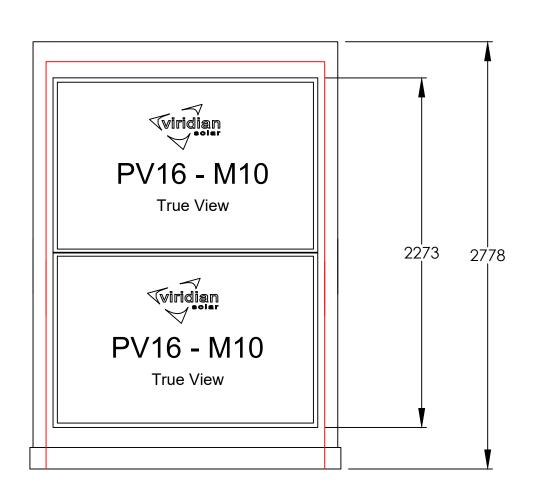


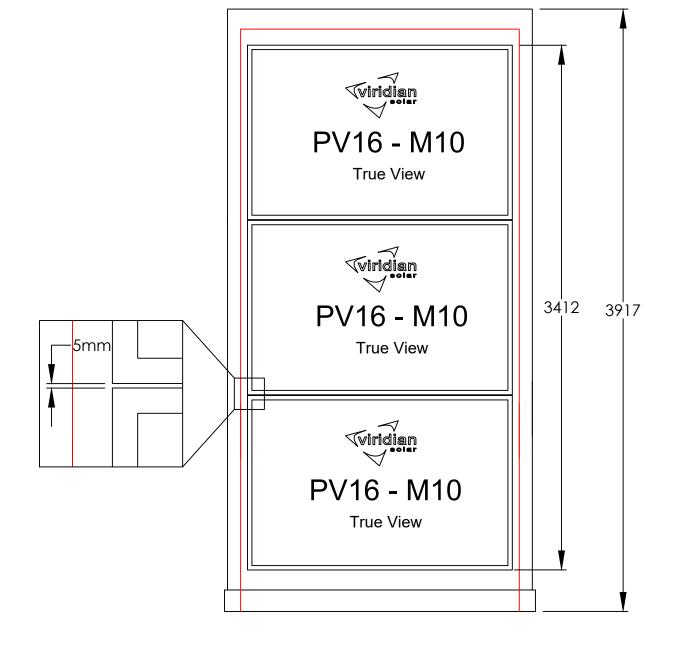
Viridian Solar Atlas Building, 68 Stirling Way, Papworth Cambs. CB23 3GY T 01480 831501 F 01480 831831 www.viridiansolar.co.uk

Clearline Fusion - PV16-M10 Integrated Pitched Roof Flashing Detail - Landscape

DRAWN	CHECKED
DG	KTT
DRAWING NUMBER 10 017	Sheet Number 1 of 6
30.08.22	SCALE NTS







Beyond 3 panels high, add 1139mm for each additional panel to get the overall measurement to the top and bottom flashing edges

Example for 5 Row system:

3917 + 1139 + 1139 = 6195mm including flashings

Disclaimer:

This drawing and the information contained within it are the property of Viridian Concepts Ltd. and may not be reproduced without their express permission.

Issue:

0 30.08.22 Original Issue DG

## Notes:

Weight of solar panels: PV16 - M10 = 25kg Where the panels are fitted into a pitched tiled/slate roof, they sit directly on the roof battens with a uniformly distributed load of 12.8kg per m². Roof structure modifications are unlikely to be necessary as this is typically less than the weight of the replaced roof covering.

Details of flashing fixing - see sheets 3 to 6.

Red line shows the approximate extent of the tiles/slates - Exact dimension will vary according to roof detail. Please see the Viridian Fusion installation manual.



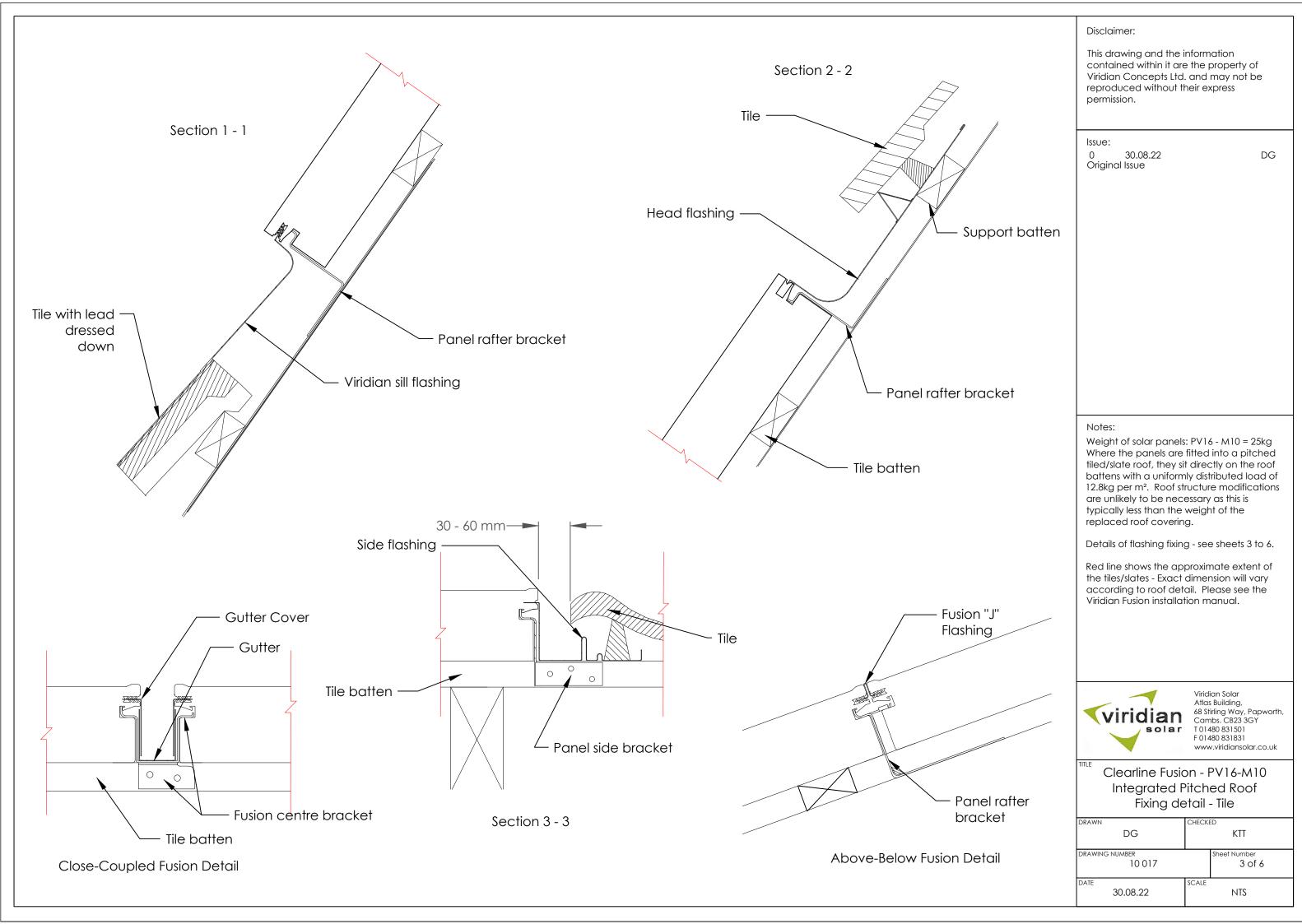
30.08.22

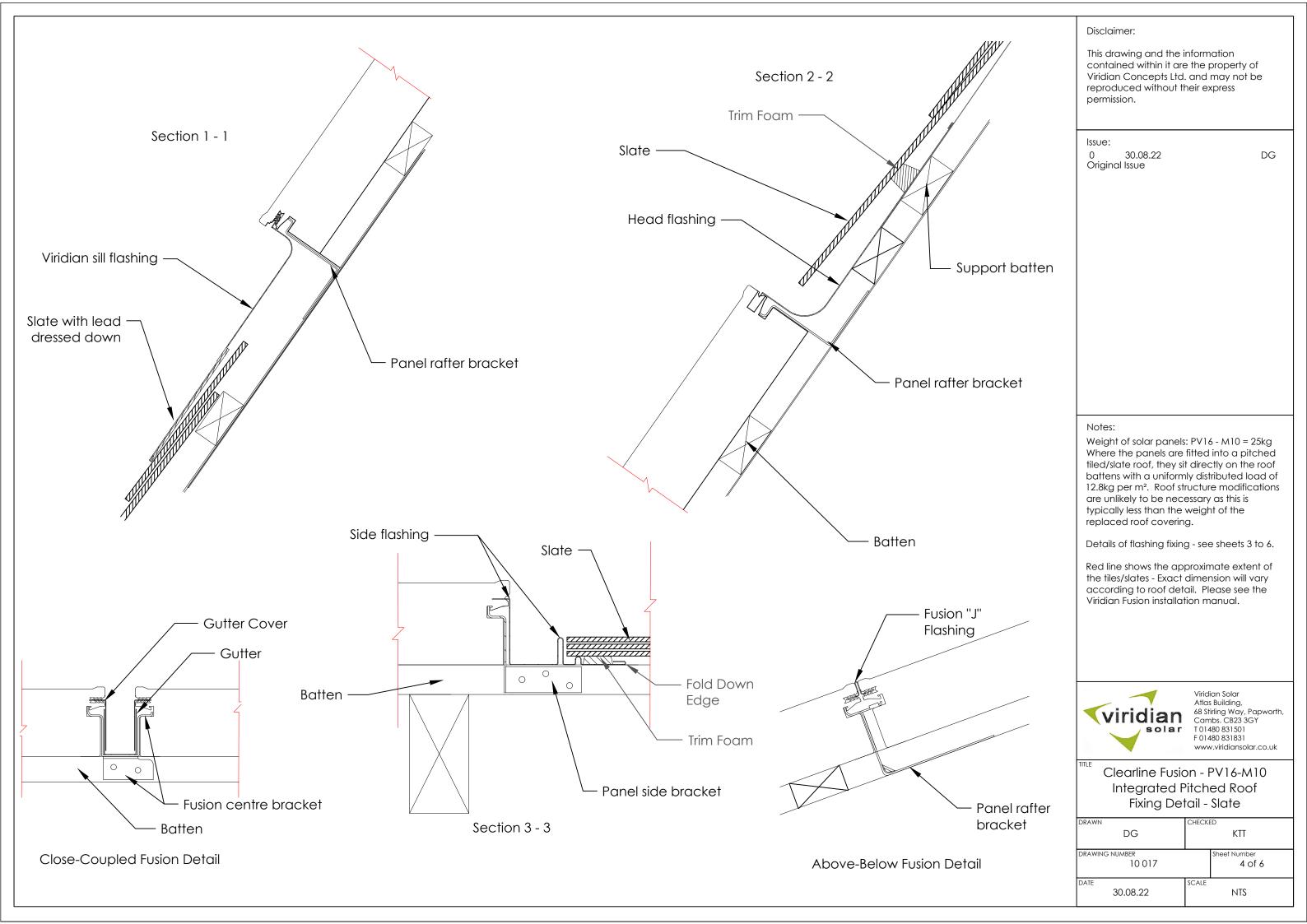
Viridian Solar
Atlas Building,
68 Stirling Way, Papworth
Cambs. CB23 3GY
T 101480 831501
F 01480 831831
www.viridiansolar.co.uk

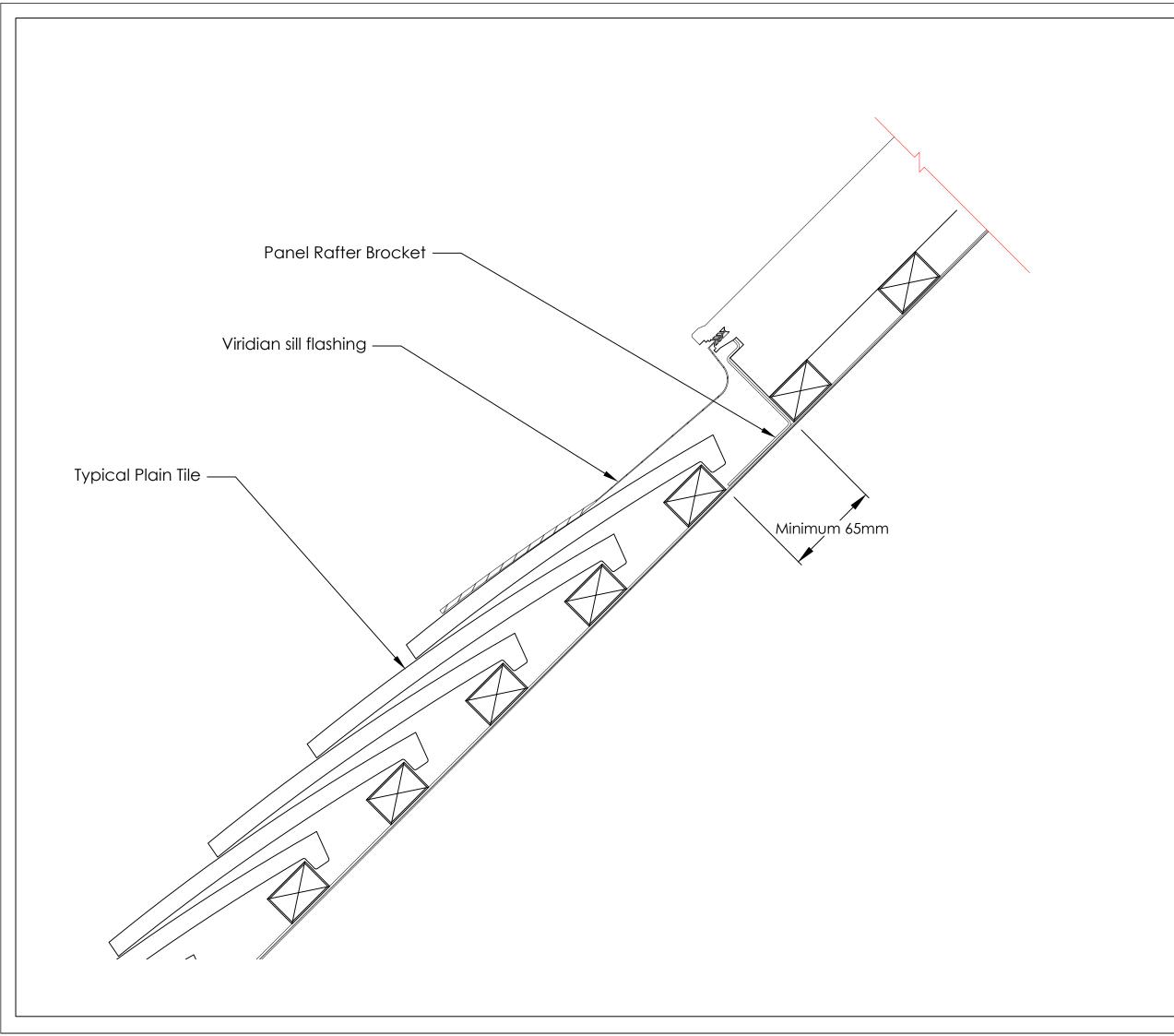
NTS

Clearline Fusion - PV16 - M10
Integrated Pitched Roof
Flashing Detail - Landscape

DRAWN	CHECK	ED .
DG		KTT
DRAWING NUMBER 10 017		Sheet Number 2 of 6
DATE	SCALE	•







## Disclaimer:

This drawing and the information contained within it are the property of Viridian Concepts Ltd. and may not be reproduced without their express permission.

Issue:

0 30.08.22 Original Issue

DG

## Notes:

Weight of solar panels: PV16 - M10 = 25kg Where the panels are fitted into a pitched tiled/slate roof, they sit directly on the roof battens with a uniformly distributed load of 12.8kg per m². Roof structure modifications are unlikely to be necessary as this is typically less than the weight of the replaced roof covering.

Details of flashing fixing - see sheets 3 to 6.

Red line shows the approximate extent of the tiles/slates - Exact dimension will vary according to roof detail. Please see the Viridian Fusion installation manual.



Viridian Solar Atlas Building, 68 Stirling Way, Papworth, Cambs. CB23 3GY T 01480 831501 F 01480 831831 www.viridiansolar.co.uk

TITLE

Clearline Fusion - PV16-M10 Integrated Pitched Roof Fixing Detail - Plain Tile

DRAWN	CHECKED
DG	KTT
DRAWING NUMBER 10 017	Sheet Number 5 of 6
DATE 30.08.22	SCALE NTS

